

Client Care

Do you need maintenance services or have any compliments or complaints?

Please scan the QR code to log your queries.



Or follow the link: www.centraldevelopments.co.za/2letnow/maintenance

Always striving to give you the best service.







Have you approved your **DebiCheck** mandate yet?

Please note you will be required to approve your new **DebiCheck** mandate for your monthly debit order for rental.

DebiCheck is a new type of debit order that requires you to confirm the debit order with your bank and gives you more control over your account.

There are several ways you can approve the **DebiCheck** mandate:

- 1. By swiping your card with our site staff
- 2. On your Banking App
- 3. Cellphone Banking
- 4. Online Banking
- 5. In- Branch Banking
- 6. ATM's

For more information or to watch a short informational video, click on the link below: https://debicheck.co.za/

You can also contact your rental consultant for more information.



DebiCheck is the new way you control what debit orders are taken out of your bank account



DebiCheck is the way you agree that certain debit orders are correct before the money is taker out from your bank account



DebiCheck means giving your approval at the start of your debit order so that the bank can deduct the agreed amount from your account every month



DebiCheck means you will control what is taken out from your bank account







Welcome to San Ridge Heights



In your welcome pack

- Message from the San Ridge Heights team
- Conduct rules
- Fines and definitions
- Maintenance information
- Water and electricity
- Fibre

Dear Tenant

On behalf of our entire on-site team, we would like to welcome you to San Ridge Heights. We hope the move-in process went smoothly and that you will settle into your new home quite nicely. We are honoured that you have chosen to stay with us and look forward to providing you with a memorable experience.

For your convenience, we have attached our conduct rules, important maintenance-related information as well as important contact numbers.

Here at San Ridge Heights we pride ourselves with providing excellent service to our tenants which we believe has resulted in tenants paying their rent on time. If you need anything during your stay our on-site client-care team will be pleased to assist you.

Regards, San Ridge Heights Management Team



WELCOME! Residents. We have implemented a new visitor management solution.

You can now take control of granting access to visitors in advance. Let's get started.

Please follow these easy steps.

Step 2

Download the

I-GATE

app from your app store

Download on the App Store

Available on the App Gallery

This app is free

Enter OTP sent to you to complete your registration

Support Verification Nijst

We have sent an SMS containing your verification One Time PIN (OTP) to your mobile number.

27721328231

Please enter your OTP below:

Step 3

It you have not received your OTP after 5 minutes, preside check that your mobile number is correct and try again.

Enter One Time 1994

Sent 00:02 ago.

If you do not have a smart phone please refer to the SMS Option below to pre-clear your visitor on the i-Gate System installed at the Guard House (transactions outside of the app may however incur admin fees)

This number will be used to verify your occount.

If you do not have a smart phone you can use the alternative SMS feature

- Only residents that are registered on the i-Gate system will be able to generate access codes. Please ensure you are registered on the system. For registration queries contact the estate manager.
- When an access code has been requested, the Pin number is sent to your visitor and is active for the current day. Future/Group/Regular bookings are possible on the app and will then be activated accordingly.
- The Pin code is valid for single entry and exit only and logged together with the data captured on entry.

SMS Option

Access Code

San Ridge Heights SMS

SMS srh or sanridge or sanridgeheights followed by the visitor number to: 0633403672

SMS

Not case sensitive

- ❖ A Pin code will be generated and will be sent to the number following the keyword.
- Please be mind-full of the format and ensure a space between the keyword and the number.
- Please do not use international dialling codes / formats, brackets, spaces in numbers and any other characters where possible.

Please use this pre-clearance service when possible, to ensure minimal inconvenience at the gate.

Conduct rules

Table of Contents

Introd	uction	6
Rules	of conduct	6
1.	Motor vehicles, use of driveways and parking areas	7
2.	Animals and pets	10
3.	Laundry	10
4.	Refuse removal and sanitary areas	10
5.	Noise	11
6.	Private Gardens and patio areas	11
7.	Security	12
8.	Children	12
9.	Domestic staff	13
10	. Activities on common property	13
11.	Business activities	13
12.	. Interior of units	13
13	. DStv services	14
14	. Letting of units	14
15	. Alarms	14
16	. Utility charges	15
17.	. Storage of flammable material and other dangerous acts	15
18	. Fire control	15
19	. General	16
Fir	nes and definitions	17
Ma	aintenance and contact information	19
Gr	rid Control prepaid metering	21
Vo	odacom fibre	28
lm	portant contact numbers	30

INTRODUCTION

The Rules of Conduct have been prepared to assist residents in appreciating and enjoying the lifestyle that our complex offers and encouraging them to respect the interest and welfare of all who live in it.

The managing agent is Central Development Group Asset Management (Pty) Ltd.

The managing agent carries out the landlord's instructions as per the agreement between the parties. They enforce all the rules and laws that residents must follow to ensure that the estate functions well and that we continue to have a happy and satisfied community.

The municipal by-laws and these Rules of Conduct, which govern this community, must be followed in terms of the law. It is the responsibility of the Central Developments Property Group (Pty) Ltd to ensure that these are carried out in the interest of all.

All tenants of units and other persons granted rights of occupancy by any resident of the relevant unit are obliged to comply with these rules and regulations, notwithstanding any provisions to the contrary contained in any lease or grant of right of occupancy.

RULES OF CONDUCT

The Rules of Conduct are binding on all residents and persons occupying any unit. They are also responsible for ensuring that members of their families, tenants, guests, domestic workers, and any other visitor or service provider comply with them. Residents who let their units from the landlord must incorporate the Rules of Conduct in their tenancy agreements (latest copies of which are available from the managing agents and online at https://www.centraldevelopments.co.za/2letnow/).

In the event of annoyance, aggravation or complaints occurring between residents, an attempt should be made by the parties to settle the matter between themselves. This should be done with consideration and tolerance. When problems cannot be resolved between the parties concerned, then only should they be brought to the landlord's attention in writing.

Should the matter be of such urgency that immediate action is required, a trustee may be contacted to resolve the problem.

With regards to the interpretation of these rules, the landlord's decision is final and binding.

These Rules of Conduct supersede all previously issued rules if in conflict with it.

1. MOTOR VEHICLES / USE OF DRIVEWAYS AND PARKING

- 1.1. Hooters shall not be sounded within the common property or at the main entrance.
- 1.2. Vehicle radios or stereo systems to be turned down upon entry of the estate. No loud music will be allowed to be played from a motor vehicle in the estate.
- 1.3. Cars may be parked on specifically indicated areas or areas approved by the managing agent or landlord only. Vehicles must not be in or on service roads (especially not in the main entrance driveway). Failure to comply with this will result in the vehicle being towed at the resident's cost. One car shall not occupy two parking bays, and parking is not permitted on lawns.
- 1.4 Residents are required to consider other residents and their rights when many visitors/guests with multiple vehicles visit residents and park in communal parking areas.
- 1.4.1 If all the visitors' parking is being used in the estate, extra visitors' vehicles must be parked outside the estate.
- 1.4.2 The parking of any vehicles may not restrict other residents' access, may not be parked in areas not designated for the parking of vehicles and may not block any residents' garage access.
- 1.4.3 Any obstruction during an emergency can place other residents' lives and property at risk.
- 1.5 A vehicle parked in another resident's allocated parking space will be clamped and fined without warning.
- 1.6 Unsightly, damaged, dirty, or generally unused vehicles, to the opinion of the estate management, as well as trailers, caravans, trucks or other heavy vehicles may not be parked anywhere on the property unless prior approval is obtained from the managing agent.
 - 1.6.1 Any vehicles that drip oil, are not roadworthy or cause any damage to the common property may not be parked anywhere on the property. This will be considered unauthorized parking and a warning or fine/s will be issued in line with the Fines and Definitions of the Conduct Rules.
 - 1.6.2 Should an unsightly, damaged, dirty, or unused vehicle be on the premises and the owner cannot be located or contacted, this vehicle will be dealt with as an abandoned vehicle and will be reported to SAPS or the Metro Police Department to arrange for the removal of the vehicle.
 - 1.6.3 Failure to comply with this will result in warnings and the towing away of vehicles:

Steps:	Content:	Delivery:
1. Step 1:	You are hereby	- The written warning
1st Warning	warned that you are in	will be attached to the
	violation of the	windscreen of the
	abovementioned rule	vehicle, and
	and the vehicle must	- Also delivered by hand
	be removed from the	
	premises within 14	

	calendar days from	and/or sent via e-mail
	delivery of this 1st	and via WhatsApp to the
	warning notice, to	vehicle's owner.
	avoid the vehicle	- If the vehicle's owner
	being towed.	cannot be identified,
		then the written
		warning will only be
		attached to the
		vehicle's windscreen
		and will be considered
		delivered.
		- A clear photo of the
		attached letter and
		registration plate will
		be kept on file.
2. Step 2:	You did not comply	- The written warning
2nd Warning	with the 1st written	will be attached to the
	warning that was sent	windscreen of the
	and/or attached to the	vehicle, and
	windscreen of the	- Also delivered by hand
	vehicle, which stated	and/or sent via e-mail
	that you had to	and WhatsApp to the
	remove the vehicle	vehicle's owner.
	from the premises	- The owner will be
	within 14 calendar	contacted via telephone
	days. You are hereby	to explain the
	warned that you are	transgression.
	still in violation of the	- If the vehicle's owner
	abovementioned rule	cannot be identified,
	and the vehicle must	then the written
	be removed from the	warning will only be
	premises within 7	attached to the
	calendar days from	vehicle's windscreen
	delivery of this 2nd	and will be considered
	warning notice, to	delivered.
	avoid the vehicle being	- A clear photo of the
	towed.	attached letter and
		registration plate will
0.01.0	\\\\\\\\\\\\\\\\\\\\\\\\\\\\\\\\\\\\\\	be kept on file.
3. Step 3:	You are therefore still	- The Letter of Demand
Final Warning and	in violation of Rule 1.6	will be attached to the
Letter of Demand	of the Rules of	windscreen of the
	Conduct. We hereby	vehicle, and
	demand that you	- Also delivered by hand

remove the vehicle from the premises within 48-hours from receipt of this letter of demand. Should you not adhere to this letter of demand the vehicle will be towed after the 48-hours lapsed and put in storage that will be for your account. Cost for the removal/towing process will also be for your account.

and/or sent via e-mail and WhatsApp to the vehicle's owner.

- The owner will be contacted via telephone to explain the transgression.
- If the vehicle's owner cannot be identified, then the Letter of Demand will only be attached to the vehicle's windscreen and will be considered delivered.
- A clear photo of the attached letter and registration plate will be kept on file.
- 1.7 No trucks, caravans, small or large trailers, boats, or any other heavy vehicles shall be parked on the common property without the managing agent or landlords written approval.
- 1.8 Car washing is permitted only in designated areas (where applicable) if no other vehicle or common property is affected in the process.
- 1.9 Major vehicle repairs and reconditioning of vehicles shall not be carried out on the property.
- 1.10 Vehicles may not travel at speeds exceeding 20 kilometres per hour on any portion of the common property.
- 1.11 Quad bikes, motorcycles, bicycles, tricycles, roller skates, skateboards, etc.,
 May not be left on any portion of the common property or where such items may
 hinder other residents. This also applies to caravans, trailers, boats, commercial
 vehicles.
- 1.12 No vehicle may be parked in a visitors' parking for a long period, to the discretion of the estate management, without prior approval from the managing agent.
 - 1.12.1 Written permission to park a small trailer must be obtained from the managing agent or landlord after consent from the neighbouring residents was obtained. Should permission not be obtained, the rules and procedures under 1.6 will apply.
 - 1.12.2 The position in which the trailer is parked shall not take up parking space for regular motor vehicles or visitor's parking.

- 1.13 Carports are considered common property and no furniture, or other personal belongings may be stored under the carport of a unit.
- 1.14 Only persons permitted by law to operate a vehicle may do so on the property.
- 1.15 The failure to comply with any of the above rules regarding motor vehicles / use of driveways and parking by any tenants, residents or visitors will be classified as unauthorized parking and a fine in accordance with the Fines and Definitions of these Conduct Rules, will be issued for this contravention.
- 1.16 Any visitors to the premises are the responsibility of the Tenant/Lease holder. It remains the responsibility of the tenant to ensure that their visitors are aware of the complex rules and comply. Should there be any contraventions of the rules by a visitor of a tenant, the Tenant/Lease holder will be held responsible for any fines or infringements caused by their visitors.

2. ANIMALS AND PETS

- 2.1 A tenant or occupier of a unit shall not keep any animal, reptile, or bird in a unit, in private gardens, or the common property without the landlord's written consent, which may be reasonably withheld.
- 2.2 Slaughtering of animals, whether for religious, sacrificial, or other purposes, is not permitted in any unit or on the estate.

3. LAUNDRY

- 3.1 Washing may not be hung out to dry in any part of a unit where it is visible to the general public or other residents other than the fixed washing lines provided.
- 3.2 Washing is not permitted to be hung over fencing, fence poles or balconies.
- 3.3 Washing lines in the courtyards shall not be visible above the courtyard walls.
- 3.4 Carpets and rugs shall not be shaken out, dusted, or brushed over balconies or from windows.
- 3.5 Use of dry yards is at your own risk.

4. REFUSE REMOVAL AND SANITARY SERVICE

- 4.1 The occupier of a unit shall deposit all domestic refuse in the refuse bins provided.
- 4.2 The refuse collectors will empty the refuse bins twice per week on the arranged collection day.
- 4.2 Refuse bags may not be left on the sidewalk or outside the bins overnight. Do not deposit any refuse on the common property.
- 4.3 Residents or visitors caught throwing rubbish on the common property or vicinity, are subject to prosecution in terms of Municipal Health Regulations. Such transgressors should be reported to the landlord.
- 4.4 Kitchen refuse, food scraps, fat and oil shall not be washed down washbasins or thrown in drains. Each occupant is personally responsible for clearing blocked drains within their unit. If a maintenance request is logged and the maintenance team finds that this has not been done, a call-out fee of R300 will be charged to the tenant. Tenants must use refuse bags when disposing of food scraps.

- 4.5 No garden refuse will be collected. It should be taken to the local municipal dumping ground.
- 4.6 Cigarette butts and other objects of whatever nature shall not be thrown out of windows, from balconies or on common property.
- 4.7 Waste must be securely wrapped before placing it in the receptacle. Waste containers (e.g., tins and bottles) must be completely drained before being placed in the dustbin.

5. NOISE

- 5.1 Radios, hi-fi equipment, CD players, record players, television sets, musical instruments, etc., shall not be played in such a manner as to cause a nuisance to residents in adjoining units or anywhere else on the property.
- 5.2 Residents are responsible for the behaviour of their visitors and their noise levels at all times.
- 5.3 It is important to consider other residents before shouting or raising your voice on the property.
- 5.4 A function or gathering is to be controlled by the host, ensuring that noise levels are appropriate to the time of day or night. The appropriateness of the noise is measured by the inconvenience or discomfort caused to surrounding occupants.
- 5.5 No noise is permitted between the following times:
 - 5.1.1 Sunday to Thursday between 20:00 and 07:30
 - 5.1.2 Friday and Saturday between 22:00 and 08:30
- 5.6 Please note that clause 5.5 does not give license for the tenants to make noise outside of the stipulated times. Noise deemed excessive outside of these times will attract a fine. Refer to clause 5.4 for description of appropriateness of noise.

6. PRIVATE GARDENS AND PATIO AREAS

- 6.1 Residents shall maintain their private gardens in a neat and tidy condition.
- 6.2 Lawns adjacent to a unit will be moved by the landlord's employees, however, it must be kept in a satisfactory condition by the unit resident or tenant.
- 6.3 Garden services will maintain the common areas and private garden areas of each unit. This will be at the discretion of the managing agent or landlord.
- 6.4 Garden gates may not be locked at any time to allow unrestricted access for the garden services. Garden tools and other equipment (including sporting equipment) may not be kept in any portion of the common property or in any place where they will be in view of other units.
- Any tree or shrub of which the growth or growth potential may encroach on the view or block out a portion of sunlight of an adjoining unit is not permitted.
- 6.6 Residents shall maintain their private patios in a neat and tidy condition. The private patio area is the sole responsibility of the tenant and will not be cleaned by the managing agent or the landlord. The managing agent or landlord may from time-to-time request that a patio area is cleaned by the tenant.

7. SECURITY

- 7.1 Security is a shared responsibility. To maintain the highest level of security possible, it is essential that every tenant co-operates through strict individual compliance with requirements and sensible awareness. Tenants must report any suspicious or unlawful activity to security on **079 908 9434** or our client-care team on **086 199 1230** immediately as it is seen or suspected.
- 7.2 To prevent unauthorised entry to the estate, residents must always wait until the security gate has completely closed before leaving or after entering the estate. Guests should be notified in advance of these requirements. No entry will be granted to visitors without presenting proof of identification.
- 7.3 All occupants in your unit need to be added to the lease agreement as an occupant and need to be loaded onto the complex access control system.
- 7.4 The main lease holder must sign the access control form and must be present when loading occupants onto the access control system. The occupant and lease holder will also be required to provide proof of identification to load a new occupant onto the access control system.
- 7.5 Tailgating is not permitted, and the tenant will be held liable for the damage to the boom gate and any other security equipment.
- 7.6 Residents should be aware of strangers loitering at the gate. Be vigilant to prevent criminal activity.
- 7.7 All persons residing in a unit must be declared on the lease agreement.
- 7.8 Suspicious vehicles may, from time to time, be searched by authorities at the gate.
- 7.9 Gate pass:
 - 7.9.1 For the tenants' safety and security, all major items such as furniture, appliances, luggage, boxes and/or plastic bags will require a gate pass to be presented to security prior to exiting the complex.
 - 7.9.2 All gate passes should be signed by the relevant lease holder who must produce proof of identification together with the gate pass.
 - 7.9.3 Gate passes are obtainable from the on-site client-care Office during normal office hours from 08:00 to 16:00. On-site offices are closed on Sundays and public holidays.

8. CHILDREN

- 8.1 Residents shall supervise their children and those of visitors to ensure that they do not damage the common property or the property of others and that they are not unreasonably noisy.
- 8.2 Children shall not interfere with plants, decorations, nameplates, exterior lights, doorbells, knockers, the electronic keypad at the gate, etc.
- 8.3 Parents, residents, or lessees will be held responsible for any costs of damaged property caused by playing of games on the common property. Repairs or replacements will be made by the managing agents, or the landlord and the expenses will be charged to the parents, residents, or lessees.

8.4 Children may not play on driveways, behind parked cars and in the proximity of the main gate. Children must be prevented from climbing on or sitting on top of garden walls surrounding properties for the sake of residents' privacy.

9. DOMESTIC STAFF

- 9.1 Residents shall ensure that their domestic staff does not cause undue noise within their units or elsewhere on the premises.
- 9.2 Any resident, whose domestic staff does not abide by the Rules of Conduct, may be required to remove such a person from the property if instructed to do so by the managing agent or landlord.
- 9.3 All domestic staff shall be subject to such access control regulations as may be imposed by the landlord from time to time.

10. ACTIVITIES ON COMMON PROPERTY

- 10.1 No hobbies or other activities causing undue noise or nuisance to other residents may be conducted on the common property.
- 10.2 No drinking is allowed in public, on common property or in public facilities whatsoever.

11. BUSINESS ACTIVITIES

- 11.1 No business, profession or trade may be conducted on the property except those which have been specifically allowed by the managing agent or landlord. Hawkers will not be allowed into the estate at any time. The landlord may, at their discretion, impose a fine or may cancel the lease of the offenders if they wish to do so.
- 11.2 No auction or jumble sale may be held on the common property or in a unit. No advertisements or publicity materials may be exhibited or displayed.
- 11.3 No resident or occupier of a unit used for residential purposes, shall place any sign, notice, billboard, or advertisement of any kind whatsoever on any part of the property visible from outside the unit, without first obtaining the written consent of the managing agent or landlord.

12. INTERIOR OF UNITS

- 12.1 No structural alterations may be made to the interior of units.
- 12.2 A tenant may not tamper with any alterations or additions to the electrical installation or conduits, the water connections, or the plumbing installation.
- 12.3 Damage occurring to fixtures and fittings within the unit, i.e., windows, carpets, tiles, built-in cupboards, stoves, and the like, will be repaired at the tenant's cost.
- 12.4 A tenant or occupier of a unit shall not mark, paint, drive nails, screws, or the like into, or otherwise damage, or alter a unit or any part of the common property without first obtaining the written consent of the landlord.
- 12.5 No extensions, alterations, or improvements to the exterior of any unit, including awnings and security gates shall be affixed or made. Should any improvement be fitted by the tenant, the tenant will be fully liable for the installation,

- maintenance, and upkeep thereof as well as any damage or loss whatsoever to the common property or the unit. No costs will be carried by the landlord, HOA, or the scheme.
- 12.6 A tenant or occupier shall not add to the unit, extend the patio, construct any carport or covering or build any braai on any part of the common property or exclusive use area.
- 12.7 Residents must obtain written permission from the landlord or managing agent before any satellite dish is erected on common property. Dishes may only be installed at positions indicated by the landlord or managing agent. In the case where units are equipped with communal aerials and dishes, tampering with the TV aerials, wireless network installation or satellite dish is strictly prohibited.
- 12.8 All satellite dishes are regarded as fittings and may not be removed, should the resident or tenant no longer occupy the premises. Should a dish be removed without permission from the managing agent or landlord, the resident of a unit will be held liable for the replacement of such a dish. The resident/s of the units will always be responsible for the maintenance of the dish installed for the use by their specific unit.
- 12.9 No satellite dish will be covered by the insurance of the estate. Insurance will remain the responsibility of the resident of such unit.
- 12.10 No tenant or occupier can install air conditioning units.
- 12.11 Should a tenant, his or her guests or employees cause any damage of whatsoever nature to the common property, the tenant shall be liable to reimburse the landlord for the cost of repairing such damage.

13. DSTV SERVICES (IF APPLICABLE)

13.1 Tenants will be responsible for the call-out fee of the DSTV installer if there are no faults found on the landlord's end. I.e., if there is a faulty decoder, cable connection problem, setting of decoders, etc., the tenant will be responsible for this cost.

14. LETTING OF UNITS

14.1 No unit may be used as a commune by subletting part of or the whole unit for that purpose. Should this rule be violated, the landlord may, at their discretion, impose a fine or may cancel the lease of the offenders if they wish to do so.

15. ALARMS

- 15.1 Alarms may be installed in the interest of safety or because it is required by some insurance companies. Since it sometimes happens that there are false alarms when no one is home, and because not all alarms reset themselves, the managing agent requires that each resident who either has an alarm or are planning to install one, must:
 - 15.1.1 leave a contact number with the landlord or,
 - 15.1.2 leave a duplicate set of keys with either the landlord or a neighbour (informing the landlord thereof).

15.2 No advertising boards of the security company may be displayed at the unit or the estate.

16. UTILITY CHARGES

- 16.1 The tenant shall promptly and regularly pay to either the management agent or to the supplier authority at the option of the owner, the deposits and charges arising from the supply of:
 - 16.1.1 Prepaid electricity
 - 16.1.2 Prepaid water
 - 16.1.3 Access control
 - 16.1.4 Maintenance fees
 - 16.1.5 Fines
- 16.2 The tenant shall also promptly and regularly pay all utility charges imposed by the relevant authority (except for the levy, rates, and taxes) and all charges relating to the tenant's use and occupation of the leased premises.
- 16.3 Tenants need to ensure that their prepaid electricity and water credit does not run out. Should the tenant request a job card to be generated for an electrical or plumbing fault, and it is found to be a case of the tenant not recharging their prepaid meter, the tenant will be charged a call-out fee.

17. STORAGE OF FLAMMABLE MATERIAL AND OTHER DANGEROUS ACTS

- 17.1 A tenant or occupier shall not store any material, or do, permit, or allow to be done, any other dangerous activities in the building or on the common property which will or may increase the rate of the premium payable by the landlord on any insurance policy.
- 17.2 The setting off fireworks is strictly prohibited in the estate.
- 17.3 The use of firearms for recreational purposes other than self-defence or emergencies will be met with criminal charges.
- 17.4 No weapons, firearms, pellet guns, catapults, or bows and arrows may be discharged on or over the estate.
- 17.5 No stones or other solid objects may be thrown on the estate.

18. FIRE CONTROL

- 18.1 Under no circumstances may tenants or occupiers tamper with or have work done on the electrical apparatus that serves the common property. Any electrical faults detected on the common property must be reported to the landlord.
- 18.2 Fans, heaters, stoves, kettles, lights, and other household appliances must be SABS approved, checked regularly, and maintained by the tenant and when necessary, be repaired by a registered technician. Appliances should be used under supervision and not left on unnecessarily. After switching off at the sockets, plugs should be pulled out where possible when not in use. All plumbing and electrical work shall only be conducted by qualified workmen and with the prior written consent of the landlord.

- 18.3 Braais are strictly prohibited on the common property, except where braai facilities have been provided. Braais must always be held with due consideration to neighbours. Matches and lighters should be handled with care and kept out of the reach of children.
- 18.4 The use of fire hydrants or fire hose reels to wash cars is not permitted under any circumstances. These have been installed to deal with fire emergencies. Abuse of this equipment is not only inconsiderate but against council by-laws and therefore illegal. Any contravention will lead to a fine being imposed.
- 18.5 It is strictly prohibited to use the fire hose reel for gardening or domestic purposes or for any other purpose whatsoever, other than to extinguish fires.
- 18.6 Tenants, occupiers, or visitors may not park in front of or near a fire hydrant or fire hose at any time.

19. GENERAL

- 19.1 Tenants shall not:
 - 19.1.1 Use their unit or permit their unit to be used for any purpose which is harmful to the reputation of the estate.
 - 19.1.2 Permit anything to be done which will or may increase the rate of the premium of the insurance policy paid by the landlord.
 - 19.1.3 Use the unit for any illegal activity or to conceal illegal activities.
 - 19.1.4 Permit their unit to be used for any other purpose than that for which it is intended.
- 19.2 Any requests and/or complaints by residents pertaining to common property, violations of these Rules of Conduct, or any other cause of concern, must be referred in the first instance in writing to the landlord or mailed to the managing agents who will forward it to the landlord.
- 19.3 The landlord or managing agent shall not be responsible for any fines incurred by the resident, tenant, or occupier of a unit in contravention of any local authority by-laws.
- 19.4 Neither the managing agents or its employees, nor the landlord or its employees shall be responsible for any loss which may be sustained by any resident or user of a motor vehicle, or any other vehicle parked or left on the premises, nor for any personal injury suffered by any other tenant, family member, domestic staff or friends, whether or not such loss or injury occurs on common property or in any unit and is caused by fire, theft, burglary, negligence, accident, or by any other cause.
- 19.5 Should any damage of any nature be caused to the common property by a resident or tenant, family member, guest, visitor, domestic staff or pets, the resident or tenant shall be liable to reimburse the managing agent and the landlord for the cost of repairing or making good such damages.
- 19.6 The landlord or managing agent shall not be responsible for any interruption in the water or electricity supply, nor for any loss or inconvenience any person may consequently suffer.

19.7 Each resident shall keep their unit and private garden free of rodents, white ants, borer, and other pests. All associated costs to be borne by individual residents. Communal areas will be controlled by the landlord or managing agent.

FINES AND DEFINITIONS

The below outline will be applied to tenants (including their staff, visitor, guest and/or family members) that do not abide by the Rules of Conduct. The landlord will apply the fine against the tenant's rental account. The landlord or managing agents may, at their sole and absolute discretion, increase the value of any fines should the infringement be reoccurring.

• First informal warning: Immediate infringement, written warning letter (no cost implication).

• First formal warning: **R500.00**

• Second formal warning: R1 000.00

• Final formal warning: Lease cancellation

NO.	FINES AND DEFINITIONS	MINIMUM	MAXIMUM
1	Illegal parking and/or unauthorized parking (including	R500.00	R1 000.00
	parking in front of or near a fire hydrant or fire hose reel,		
	parking on lawns, parking in the incorrect parking space,		
	etc.)		
2	Speeding, reckless driving and ignorance of traffic signs.	R500.00	R1 000.00
3	Excessive noise emanating from vehicles or drivers	R500.00	R1 000.00
	between the hours of 22:00 and 06:00		
4	Use of unlicensed vehicles or use of vehicles by	R500.00	R1 000.00
	unlicensed drivers on the property.		
5	Trailers, caravans, or recreational vehicles parked on	R500.00	R1 000.00
	common property of the estate.		
6	Vehicle repairs carried out in estate.	R500.00	R1 000.00
7	Vehicles being washed on common property inside the	R500.00	R1 000.00
	estate		
8	Items stored on common property (e.g., car tires, brooms,	R500.00	R1 000.00
	mops, bicycles etc.).		
9	Excessive noise resulting in unreasonable disturbance of	R500.00	R1 000.00
	neighbours.		
10	Washing being hung out on the border wall, balcony,	R500.00	R1 000.00
	garden wall or anywhere else than the washing lines		
	provided.		
11	Refuse placed outside unit door or anywhere else other	R500.00	R1 000.00
	than the refuse bins provided.		

12	Abuse of access system.	R500.00	R1 000.00
13	Abusive or unacceptable behaviour by tenants or their	R500.00	R1 000.00
	families and visitors.		
14	Any pets found on common property (per pet).	R500.00	R1 000.00
15	Exceeding permitted number of pets per unit (if applicable).	R500.00	R1 000.00
16	Distribution of advertising material of any kind.	R500.00	R1 000.00
17	Damaging of any flora in the estate.	R500.00	R1 000.00
18	Usage of the red fire hydrants at any given time other than	R500.00	R1 000.00
	for a fire emergency.		
19	Failure to keep front and back garden neat and clean	R500.00	R1 000.00
	(estate bound).		
20	Wilful transgression of any of the rules of conduct.	R500.00	R1 000.00
21	Oil spills in carport or common property area (fine + cost	R500.00	R1 000.00
	of cleaning).		
22	Parking of a vehicle in contravention of the Motor Vehicles	R500.00	R1000.00
	/ Use of Driveways and Parking Rules, which causes		
	damage in whatsoever manner or form to the common		
	property.		

Maintenance and contact information

On occupation

A list of defects/problems must be sent through to your agent or to the client care department within 7 days of occupying the unit. If we do not get a list of defects/problems, it will be presumed that there are no defects/problems.

Maintenance

DSTV Explora problems - YOU MUST CONTACT MULTICHOICE if there is 'no signal' Your decoder setting will have to change to the correct LNB and frequency settings and they can help you with that over the phone (your LNB settings must be set on "unicable/satCR"). All non-emergency maintenance issues will be scheduled on our daily maintenance work schedule and will be attended to within 24-hours.

For example, non-emergency issues would include:

- Small leak (dripping joints or inlets).
- Slow draining of sink, basins and baths and slow toilet running.
- Toilet keeps "running" after flushing.
- Replacing, repairing doors, locks etc.

For example, emergency issues would include:

- No hot water.
- Faulty electricity or water meter.
- Burst geyser.
- Burst pipe.
- Exposed cable.
- Please note that you must be present during your maintenance service appointment.
- All emergency maintenance issues will be attended within 24-hours.

Lost or misplaced keys

You can call a locksmith at your own cost, please ensure that copies of the new keys are given to the client-care office. A fee will be applicable if we need to cut lost keys.

Call-out fee

A general call out fee of R300 may be applicable depending on the type of call out.

Contact numbers

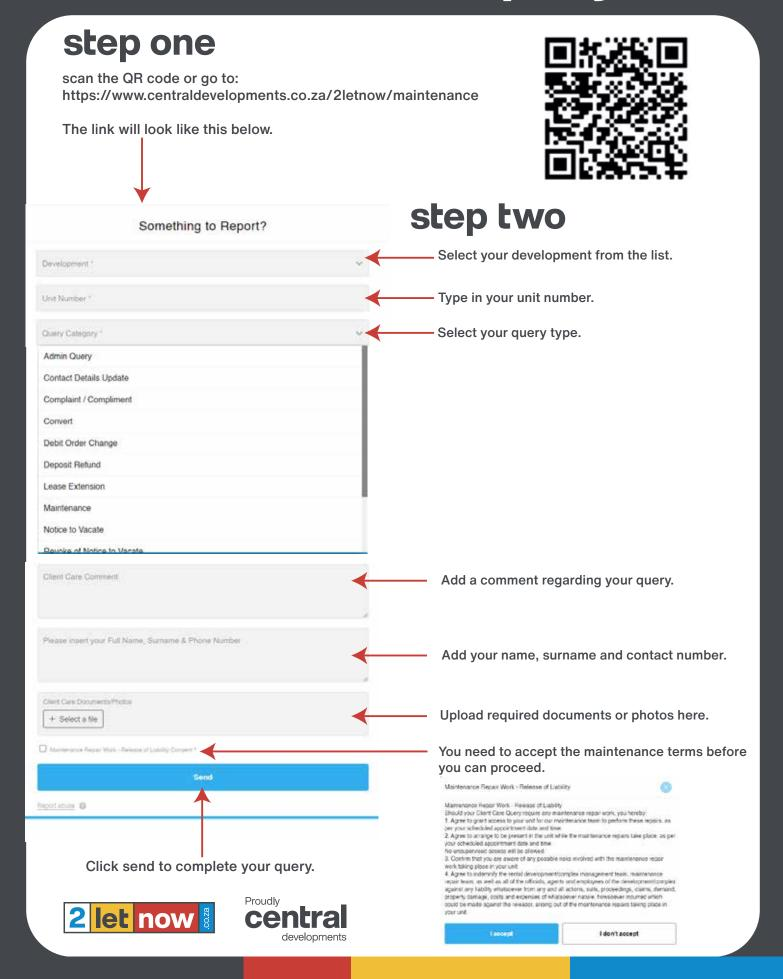
Refer to page one to scan the QR code or follow the following link:

https://www.centraldevelopments.co.za/2letnow/maintenance/

or contact client care: 0861 99 1230/ clientcare@centraldev.co.za

(For all plumbing, electrical, general maintenance, sewage, and security problems).

how to log a maintenance or client care query





Prepay Website Manual




Enter your Username and Passoword via SMS.





You can view the following:

- Your available balance
- Your avarage consumption
- Your current usage
- Depletion forecast
- Year to date consumptions
- Readings
- Invoices



You can view the following:

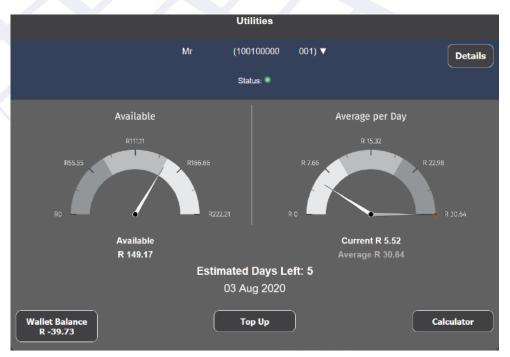
- Wallet Balance
- Transaction



You can view the following:

- You can change your password
- You can update your details

Prepay



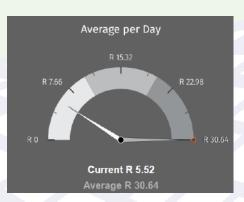
At the top:

Your personal information is displayed

Details: By selecting 'Details', you will be able to view more information regarding your consumption.



Amount available on your utilities



Current: From 00:00 to the time you opened the website, this will be your total charges, consuption and fixed charges gor that day.

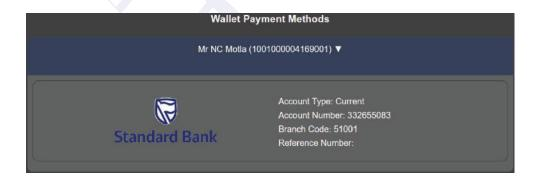
Average: Base on your consumption and fixed charges this will be your average consumption.

Wallet Balance R -39.73 This might be that you used the emergency top up bank charges that is outstanding.

Estimated Days Left: 5 03 Aug 2020 Based on your consumption and fixed charges this will be the indication of when you may run out if you do not top up your utilities.

Top Up

Selecting Top Up will indicate your different payment methods and options.



Calculator

Forecast Calculator	Utilities Calculator Usage	Utilities Calculator Amount
	Forecast Calculator	
Input	Calculation	
Average Usage per Day R	30.64	Average per Month R 919.20
Months	1	Estimated Amount R 919.20

This tool can be used to assist you with calculating your budget.

Details

- Once the details button has been selected, the current months consumption is displayed
- Transaction Summary for the current months
- Readings Information
- Financial Receipts
- Financial Invoice



Register Graph

The current month's consumption graphs per day.

The dark grey is electricity, light grey is water.

By default the consumption is in currency. If you want to see kWh or kL you need to select 'Usage'.

Move the mouse indicator over the cylinders to view the amounts used per day. A per hour conusmption can be viewed when you click on the specific cylinder.

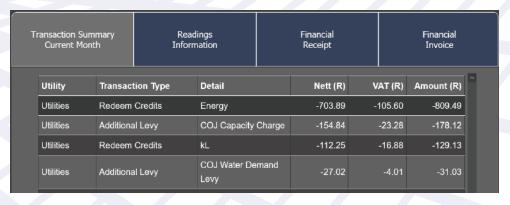
Year To Date

You will be able to see more than one month consumption.

Utility Graph

Your consumption combined if you have water and electricity.

Transaction Summary



Total Charges for the month.

Readings Information



Meter numbers, Reading Dates and Readings are displayed on this page.

Financial Receipt



Payments made will be displayed with the date and amount.

Financial Invoice



On Completion of a full month you will be able to print an Invoice that will indicate the consumption and charges for the month.

Domestic Tariffs

Tariffs effective from 1 July 2023 - 30 June 2024

JHB Electricity Tariffs	c/kWh
Block 1 (0 - 350kWh)	209.67 c/kWh
Block 2 (350 - 500kWh)	240.51 c/kWh
Block 3 (> 500kWh)	274.05 c/kWh

Tariffs effective from 1 July 2023 - 30 June 2024

JHB Water Tariff	Per KL
Water demand levy p/month per unit	R 33.97
0 - 6 kL per 30 day period	R 0.00
> 6 - 10 kL per 30 day period	R 24.33
> 10 - 15 kL per 30 day period	R 25.39
> 15 - 20 kL per 30 day period	R 35.60
> 20 - 30 kL per 30 day period	R 49.20
> 30 - 40 kL per 30 day period	R 53.81
> 40 - 50 kL per 30 day period	R 67.89
> 50 kL per 30 day period	R 72.75

Central Development Admin Fee: R50 per month (to be billed 6th of every month on myutility)



Pre-Pay Electricity and Water

Unit Number:	
Wallet Number:	
Username:	
Password:	





San Ridge Heights

Pre-Pay Electricity and Water

Your e-Wallet

Your e-Wallet is an account that is created with a 16 digit number. On registration you will receive an SMS message on your Cell Phone which indicate your 16 digit reference number.

How to fund your e-Wallet

You transfer money to your e-Wallet via the following:

Direct deposit at any Absa Bank ATM

ALL ATM CASH DEPOSITS

How to use your reference. eg. 1001 000000 111,001.

CRITICAL

The number can be used,
eg.<u>,1001,111,001,</u>
The system will pull through automatically

NB

1001 = Is the Service Provider Code 001 = At the back, is the Wallet Sequence Number

Middle = Is the Wallet Identifier

Only the leading zeros of the Wallet Identifier may be omitted. The Service Provider Code and Wallet Sequence number may never change.

- Direct deposit at the bank
- Cell Phone Banking
- EFT via Internet Banking
- GCT Pay: Download from PlayStore or AppStore

Please Note:

- When transferring funds from another bank other than Absa Bank, a 24 to 48 hour period is required for funds to be cleared by the individuals banking institutions.
- Extra bank fees are charged on Cash Deposits.

Banking Details for Deposits:

ABSA

Account Name: Grid Control Technologies (Pty) Ltd

Account Type: Current

Branch Code: 632005

Account Number: 4104658587

Reference: 16 Digit e-Wallet Number

VFRY IMPORTANT

- Remember, do NOT enter ANY spaces in your reference number.
- Make sure you ALWAYS use the correct reference number to deposit and recharge your wallet (16 Digit e-Wallet Number).

Your Credits in your e-Wallet account:

- The credits in your e-Wallet will reduce as you use electricity and water.
- You will receive SMS notifications when your credit balance is low.
- You must use your Username and Password to monitor your credits and consumption on the website. This remains your responsibility.
- After Hour Emergency = When to call:

When your power is off and a payment has been made towards your utilities.

Contact Details

Customer Care WhatsApp No.

Tel no: 0861 428 428 082 883 8661


support@gridcontrol.co.za

13:00

Office Hours After Hours Weekends & Public Holidays

Monday – Friday Monday – Friday 09:00 -

08:00 - 16:30 16:30 - 20:00



Select a package suitable for your lifestyle. Vodacom Fibre Broadband Price Plans

Download Line Speed (Mbps)	Upload Line Speed (Mbps)	Monthly Data Allocation	Monthly Subscription
10	5	50GB	R305
10	5	100GB	R405
20	10	100GB	R455
20	10	200GB	R505
40	20	200GB	R555
40	20	300GB	R605
100	50	300GB	R655
100	50	500GB	R710
Download Line Speed (Mbps)	Upload Line Speed (Mbps)	500GB Monthly Data Allocation	R710 Monthly Subscription
Download	Upload	Monthly Data	Monthly
Download Line Speed (Mbps)	Upload Line Speed (Mbps)	Monthly Data Allocation	Monthly Subscription
Download Line Speed (Mbps)	Upload Line Speed (Mbps)	Monthly Data Allocation Uncapped	Monthly Subscription
Download Line Speed (Mbps)	Upload Line Speed (Mbps)	Monthly Data Allocation Uncapped Uncapped	Monthly Subscription R499 R599
Download Line Speed (Mbps) 20 20 50	Upload Line Speed (Mbps) 10 20 25	Monthly Data Allocation Uncapped Uncapped Uncapped	Monthly Subscription R499 R599

Live your best life in a connected home with these affordable prices



Showmax

Vodacom Mobile back-up 40GB

R99 PM

R49 PM

R2560 once-off

To sign up, call 082 1904, search Vodacom Home for other internet options for your home, or visit your nearest Vodacom store.

Important Contact Numbers



Maintenance Office 087 023 0934	Mon - Fri: 08:00 - 18:00 Sat: 09:00 - 16:00
Emergency Maintenance 087 023 0934	Mon – Sat: 08:00 – 20:00 Sun: 08:00 – 15:00
Security 079 908 9434	24/7
Grid Control Prepaid Metering	Phone: 0861 428 428 WhatsApp line: 082 883 8661 Email: support@gridcontrol.co.za Website: www.gridcontrol.co.za
SAPS	011 347 1600